



MV720 User Manual V2.0

Learn how to set up your new MiCODUS Tracker

Copyright ©2022 MICODUS | All Rights Reserved

1. Main Features



















Alarm



Power Disconnect Alarm

/Resume Fuel

Geo-fence

Oversneed Alarm









2.Specifications

	Model	MV720
Device Information	Weight	53g
	Dimensions	31mm(L) * 31mm(W) * 57mm(H)
	Working Voltage	DC 9-90V
	Working Current	<30 mA
Working Parameters	Sleep Current	<15 uA
working Parameters	Battery Capacity	3.7V 80mAh Lion Polymer battery
	Working Temperature	-20 °C - 75 °C
	Working Humidity	10%-85%RH non-condensing
Cellular Specifications	Working Frequency	2G GSM/GPRS: 850/900/1800/1900MHz
	SIM Card	Nano SIM Card
	Cellular Antenna	Built-in
	Positioning Type	GPS+GLONASS+LBS
	GPS Antenna	Built-in
	Cold Start	≤32 Seconds
GNSS Specifications	Hot Start	≤1 Second
	Tracking sensitivity	-162 dBm
	GPS Channels	64
	Position Accuracy	5-10m

3. How to manage the tracker to get online?

Step 1



Please get a suitable SIM card from your local place. The SIM card must meet below points:

It must be compatible with the 2G GSM network



Enable the caller ID display feature



Remove the PIN code




Use Nano size SIM card for the tracker

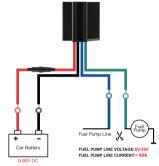


Please inquire the SIM card provider for the exact correct APN information

Step 2 SIM card installation







NOTE A A After installed SIM card correctly , it is very important to connect the tracker with external power no less than 12V for power supply before operation!

Step 4 Configure APN

Please get the exact correct APN name from local SIM card provider. Take the tracker to a good signal place for operation and configure the APN for it as below:

SMS Command Format	Reply	Example	Note	
apn123456+space+ apn name	apn ok	apn123456 cmnet	Please get the exact correct APN name from local SIM card provider."cmnet" is just an example of APN name.	
apnuser123456+ space+apnuser	apnuser ok	apnuser123456 cmnet	If the SIM card operator doesn't have APN user	
apnpasswd123456+ space+apnpassword	apnpasswd ok	apnpasswd123456 123	name, then please ignore this configuration	

Note: The APN information is very important, it must 100% correct to match with the sim card of the tracker, if you configured wrong APN, the tracker also will reply "SET APN ok" but it will can't get online!

Step 5 Indicator status description

LED	Event	State
	Searching for network	Solid
GSM LED (GREEN)	Network has been registered	Flash every 1 second
GPS LED (Blue)	GPS is in fixing	Solid
GF3 LED (Blde)	GPS has fixed	Flash every 1 second
	Device is working but stopped more than 5min	
ALL LED	Device has not been turn on	ALL LED TURN OFF
	Device ran out of battery	

4. Package Content

GPS Main Unit	x 1
Function Cable	x 1
Pick	x 1
User Guide	x 1
Genuine Packing Box	x 1

5. Functions Explanation

Please follow with the quick user guide carefully!

a. Vibration Alert:

This vibration alert function just work under stationary status. How to use this function:

- * Set admin number by this sms command: admin123456+space+mobile number with country code
- Enable the device to enter into arm mode by this sms command: 111
- * Conifgure the alarm ways by this sms command: vibalm123456
- * Keep the device under stationary status more than 5min to let it enter into sleep arm mode;
- * Vibrate the device then the tracker will send the vibration alarm messages

b. Cut Off Fuel/Resume Fuel

* Set admin number by this sms command: admin123456+space+mobile number with country code

 Send this sms command from the admin number to cut off fuel:555

NOTE A A A ::About the cut off fuel function, firstly please make sure the fuel circuit is connecting to main power. Secondly, it has 3 different performance, please read it carefully:

* If the network signal and satellite signal both are available, when the equipment speed exceeds 20km/h, the fuel circuit will not be cut off immediately, it will cut off intermittently till the speed is below 20km/h, then just can be completely cut off.

* In the tracker has network signal and but no satellite signal, the fuel circuit will be cut off intermittently, after 2, 3 minutes it will be cut off completely;

* If the tracker stopped more than 5 minutes, the fuel circuit will be cut off immediately, and then connected, but if you vibrate the tracker or vibrate the tracker the fuel cirsuit will be cut off immediately;

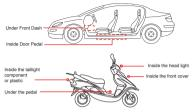
For example:

For example:

admin1	23456 0086134******
admin ok	
	111
arm ok	
	vibalm123456
vibrate sms a	larm set ok

MV720		
admir	123456 0086134******	
admin ok		
	665	
cut oil ok		

6. Installation Recomendation



1) The decice should face up to the sky.

2) Metal therma barrier of heating layer of the windshield affects the signal.

7. Troubleshooting

Туре	Use	
Unable to connect to tracking platform	Check the APN and settings. Check whrther the data service of SIM card is enabled. Check the balance of SIM card.	
Tracker shows offline	Check whether external power is still connected. Check if the vehicle entered netword blind area. Check the balance of SIM card.	
Unable to locate	Make sure the top side facing upward without metallic things shielded. Make sure it's not in area with no satellite coverage.	
Location drift	In area with poor GNSS signal (tall building around or basement), drifting may happen. Check whether vibration happens around to trigger the accelerator.	
No command reply	Make sure command format is correct. Vehicle may be in network blind area. Make sure SIM card is well inserted and has SMS servi.	

8. Full SMS Commands List

Functions	Command Format	Explanation
Set Admin Number	admin123456+space+mobile number with country code	Please add your country code as prefix of the admin number
Back to Factory Setting	begin 123456	After sent this sms command, all your configuration will be cleared and the device will get back to factory default settings
Password Change	password+old password+space+ new password	The password just can be 6 digitals
Restart	rst	After sent this sms command, the configurations will be saved and the device will restart
	apn+123456+apn content	Please get the exact correct APN name from the SIM card provider of the tracker, "cmnet" is China Mobile's APN name
APN	apnuser+123456+space+content	If the SIM card operator doesn't have APN user, then please ignore this configuration
	apnuser+123456+space+content	If the SIM card operator doesn't have APN password, then please ignore this configuration
IP&Port	adminip+123456+space+ip +space+port	Micodus tracking platform's IP: 47.254.77.28; Port: 7700
Domain	SZCS,123456,DOMAIN=d.micodus. net:7700	MiCODUS server domain: d.micodus.net, Port: 7700
Google Maps Link	G123456# or where	V-A Indicates the device has GPS signal: V-A Indicates the device has GPS signal: 2019-11-28 10:17:31: Date and Time. So 0000mb: Speed of the tracker Bard 5: Battery level of the lacked patienty of the Bard 5: Battery level of the lacked patienty of the V-manus GPS. Vision and/N, 27 means 20%, V-manus GPS. Vision and/N, 27 means 20%, SBS GBM signal is 28 GBG: GPS signal is 66 p.46000, L15182, c33162; p.4115 a parameters means the LBS code p.de this 3 parameters
Data Upload Frequency	upload123456+space+time	Time interval scope: 10-180s
Time Zone	timezone+123456+space+GMT No.	If east time zone, needn't input sign "+*", for example, if the time zone is East 8, then the sms command should be sent like this: timezone123456 8

Functions	Command Format	Explanation
Parameter Query	param1	firmware version, ID, IP, port, domain, APN
Parameter Query	param2	admin number, SOS number,move distance, overspeed, auto arm time, auto disarm time, alarm interval
Status	status	BAT:10 GPRS: GSM: GPS:AVV ACC:on/off oil:on/off power:on/off
Arm	111 or SF	
Disarm	000 or CF	
Cut Off Fuel	555	
Resume Fuel	666	
Movement Alarm	move+alarm distance	Movement alarm distance scope: 100-1000m
Overspeed Alarm	speed+123456+space +speed limit	Overpeed alarm speed scope: 20-150km/h
IMEI Checking	imei+123456	
	sleep123456 time	If device keep stationary more than 5 minutes the device will enter into skeep mode automatically, sms commands and call can wake up it
Sleep Mode	sleep123456 shock	If device keep stationary more than 5 minutes the device will enter into sleep mode automatically, vibration, sms commands and call can wake up it
	sleep123456 off	Cancel sleep mode
	vibx,y	x=1-3(1: SMS alarm, 2: Call alarm, 3: SMS first then Call); y=1-9,1 is the most sensitive
Vibrate Alarm	vibcall+123456	Vibrate call alarm set ok (If device keep stationary more than 5 minutes the device will enter into sleep mode automatically, vibration, sms commands and call can wake up it)
	vibalm+123456	Vibrate sms alarm set ok/If device keep stationary more than 5 minutes the device will enter into sleep mode automatically, vibration, sms commands and call can wake up it)
Tow Alarm	towA,B	A: 1-4, 1: SMS alarm, 2: Call alarm, 3: SMS+Call, 4: Platform alarm; B: Distance (500-10000m)

E-mail: support@micodus.com Skype: MiCODUS

10. Download the APP

Search "MiCODUS" in iOS APP store or Google Play Store, or just scan the QR code as below to download MiCODUS APP:

